NATIONAL POLLUTANT RELEASE INVENTORY SURVEY OF DATA USERS 2019

Conducted by EKOS
Research Associates for
Environment and Climate
Change Canada

February 25, 2020



CONTENT

- Objectives
- Methodology
- Demographics
- Non Users
- Purpose of Using the Data
- Data Products/Interpretive Tools
- General Satisfaction
- User Questions
- Combining Data
- Future Needs
- Updates




OBJECTIVES OF THE SURVEY

- Validate or improve the collection of publicly available NPRI data products,
- Evaluate data users' level of satisfaction with the web content,
- Improve linkages between other datasets, and
- Validate data users' interest for training opportunities

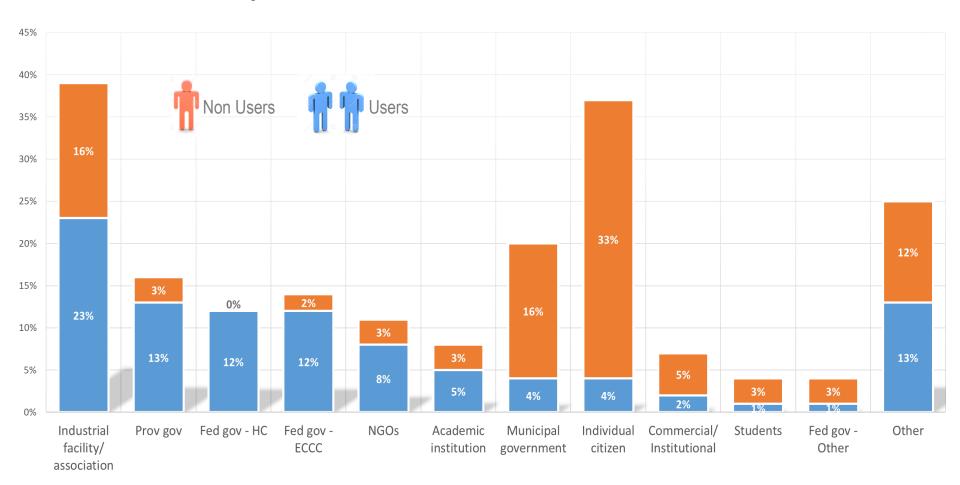
METHODOLOGY

- 182 responses from
 - List of known data users (67)
- Open source link used posted on social media and the NPRI website on Canada.ca (pop up box) (115)
- Between mid-July and mid-August, 2019
- 14 follow-up interviews conducted late August
 - \$75 incentive was offered

DEMOGRAPHICS



1/3 of respondents were not users of the NPRI

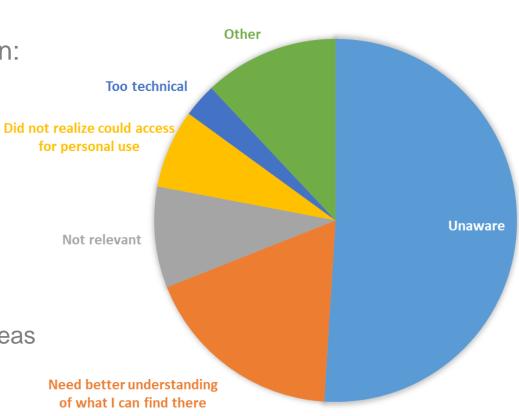


NON USERS



WHY HAVEN'T YOU USED NPRI DATA IN THE PAST?

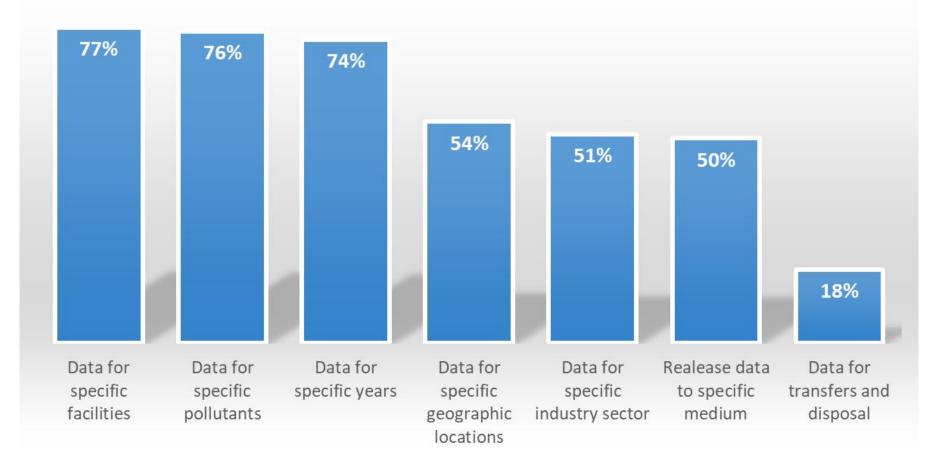
- Strong majority believes the NPRI could be of benefit to them
- Interest in guidance/information:
 - Step-by step guides (62%)
 - Example study cases (52%)
 - Video tutorials (48%),
 - Live webinar training (40%)
- Topic/areas of interest:
 - background about the NPRI
 - how to use the NPRI
 - understanding pollutants in areas of interest
 - visual, interactive maps



PURPOSE OF USING THE DATA



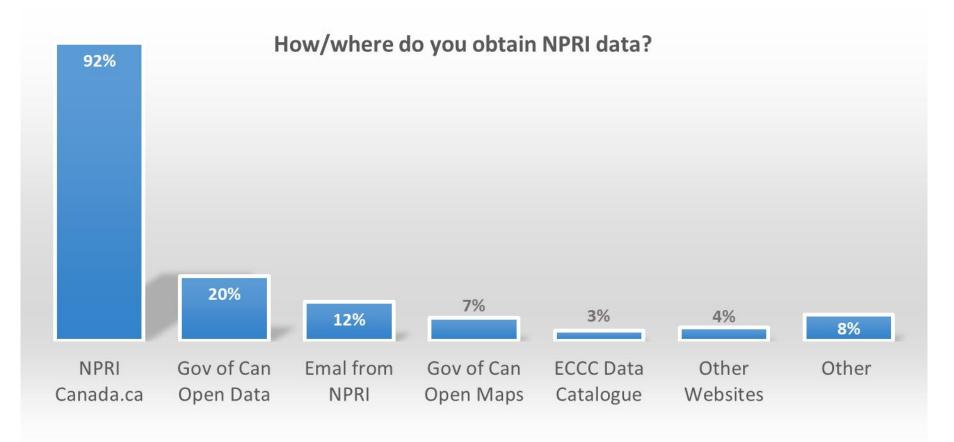
In the past year, what type of data have you accessed?



PURPOSE OF USING THE DATA



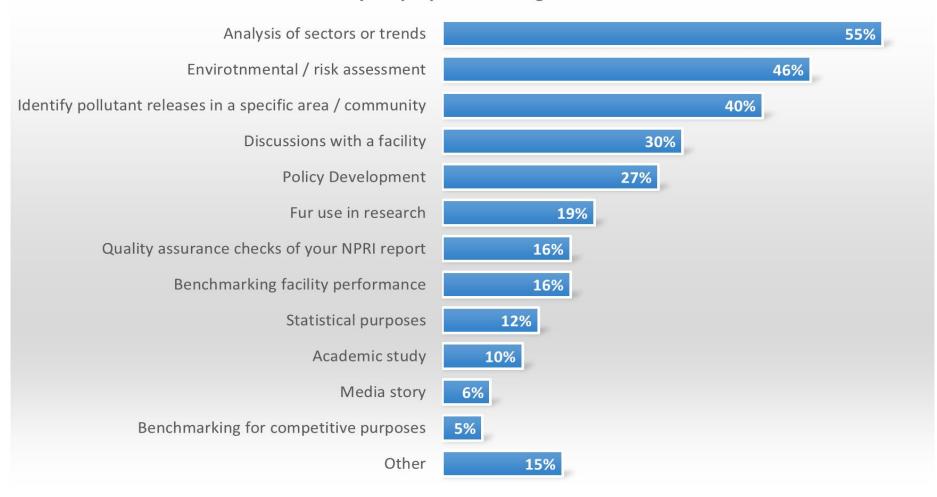
Only 4% use it exclusively for personal applications



PURPOSE OF USING THE DATA

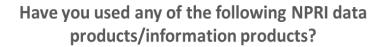


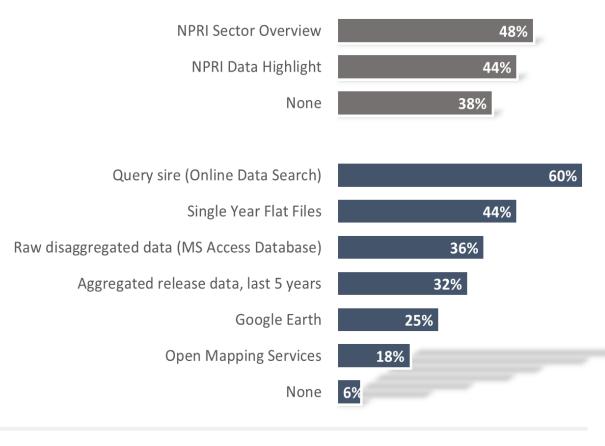
What was your purpose for using the NPRI data?



NPRI PRODUCTS

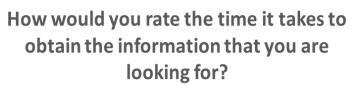
- Users
 unanimously
 use a laptop or
 desktop
 computer, rather
 than a mobile
 device to
 access the
 products
- A handful also rely on a mobile device for access or use

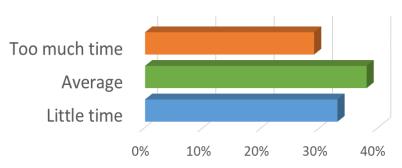


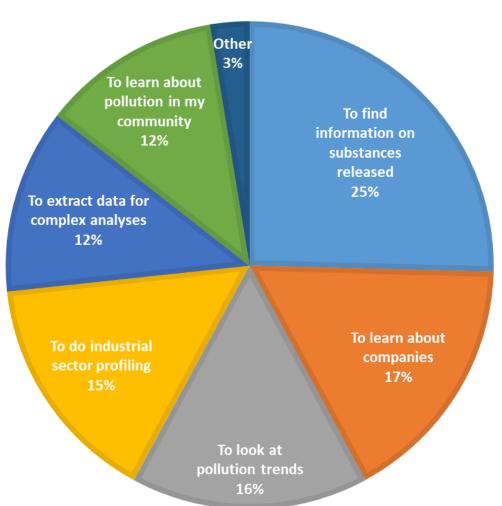


QUERY SITE

FOR WHAT PURPOSE DO YOU USE THE ONLINE DATA SEARCH TOOL?

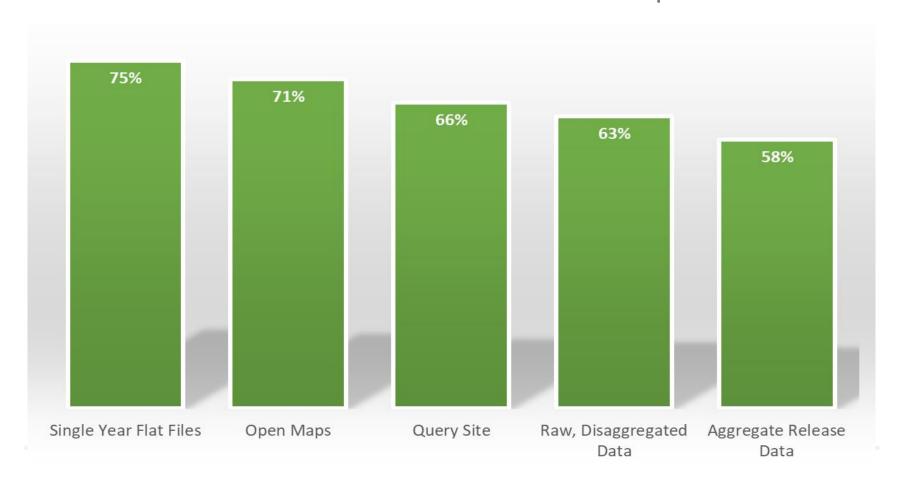






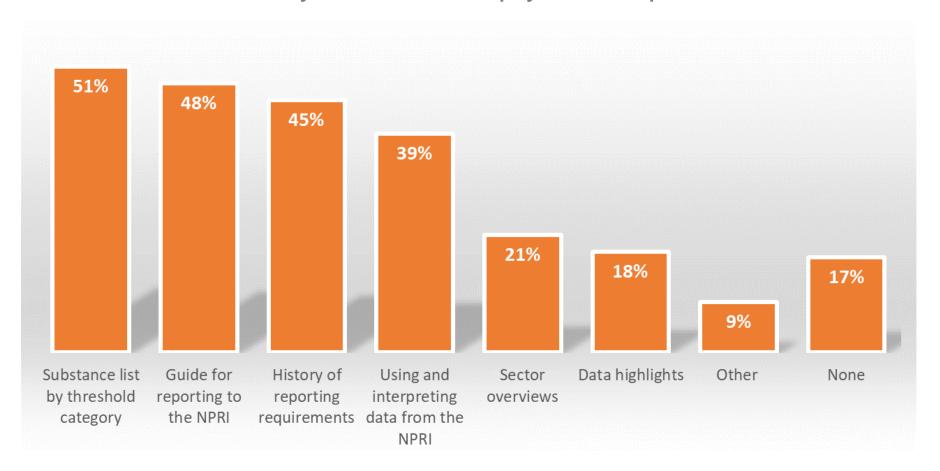
SATISFACTION LEVELS

Level of satisfied users of these data products



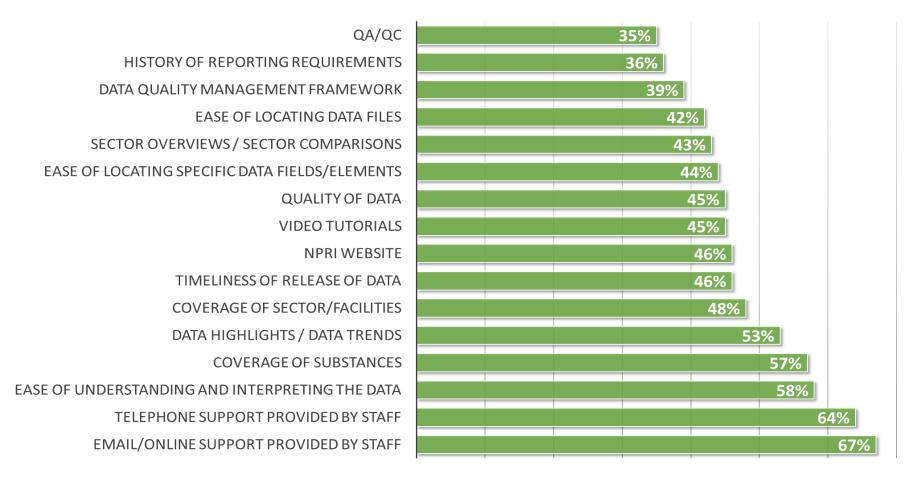
INTERPRETIVE TOOLS

What tools do you use to help you interpret the data?



GENERAL SATISFACTION

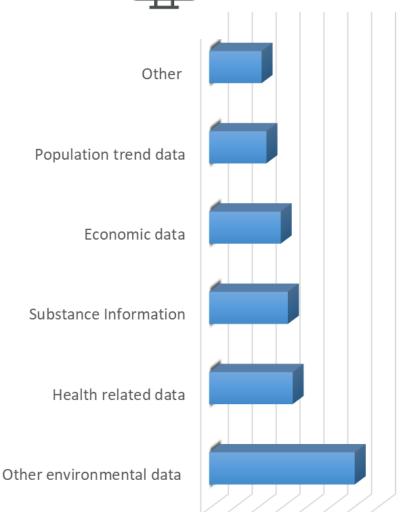
 Levels of satisfied users with a number of aspects of the NPRI and support services:



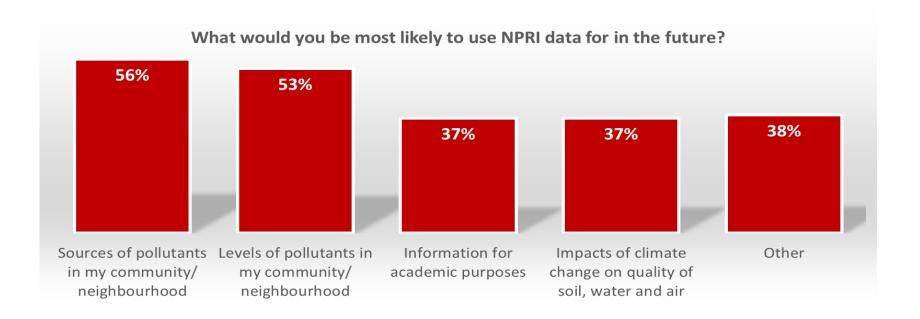
COMBINING DATA

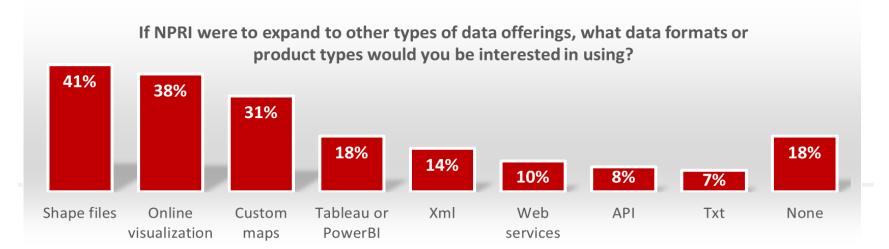


- 62% combine NPRI data with other datasets
- About 60% indicated satisfaction with the ability to
 - compare within a sector, within or between regions, and substances
- About half of those who combine the NPRI with other databases said they use other sources to provide context to NPRI data
 - information about toxicity, fate, and transportation properties of NPRI substances



FUTURE NEEDS





FUTURE NEEDS

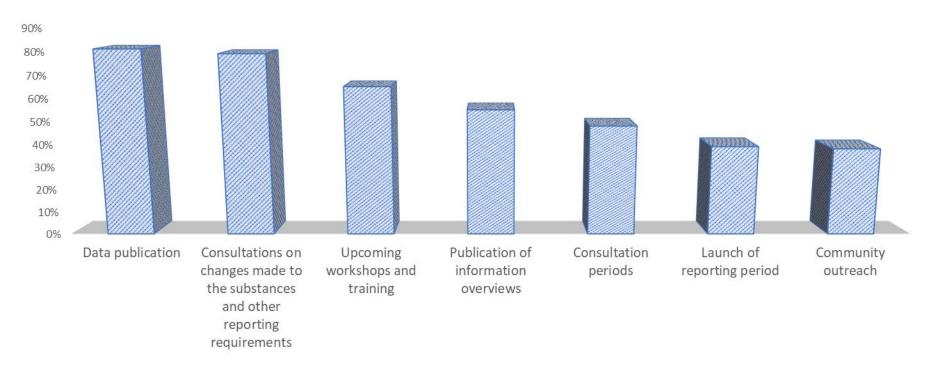


- Export more data into maps or other visual formats to improve access
- Expansion in the available data on air emissions, or suggested the inclusion of 'air sheds' and 'air zones' as searchable areas on maps
- Satisfaction levels are 60% and above and interviewers confirmed they are content with the existing formats available to access NPRI data

COMMUNICATING UPDATES ABOUT NPRI

 By far, email is seen as the best way to reach out to the community of NPRI users about updates (84%)

WHAT UPDATES WOULD YOU BE INTERESTED IN RECEIVING?





CONTACT PERSON:

Marie-Hélène Lacasse 819-938-5223 marie-helene.lacasse@canada.ca



COMPLETE REPORT:

http://epe.lac-bac.gc.ca/100/200/301/pwgsc-tpsgc/por-ef/environment_climate_change/2020/021-19-e/index.html

SUMMARY

http://epe.lac-bac.gc.ca/100/200/301/pwgsc-tpsgc/por-ef/environment_climate_change/2020/021-19-e/summary/index.html

