Commission for Environmental Cooperation Wednesday, July 10, 2013

Mike Kelley



Introduction



YRC Worldwide is one of the largest less-than-truckload (LTL) carriers in North America and generates approximately \$5B of revenue by providing services under a portfolio of four subsidiaries











Approximately 24% of the public carrier market share, providing the broadest coverage and more service capability throughout North America than any competitor

YRC Freight





YRC Freight was created through the March 2009 integration of the Yellow Transportation and Roadway networks, combining two companies with more than 80 years experience each

• Customers: ~ 230,000

• Service Centers: 295

Trucks (Power) ~15,000

Trailers ~45,000

Average Length of Haul: ~ 1,300 miles

Average Weight/Shipment: ~ 950 pounds

Total Active Employees: ~ 20,000

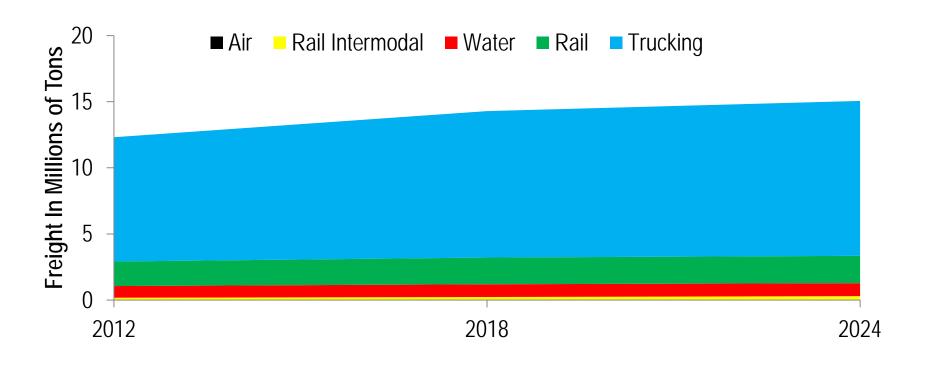
Average days in transit
 3.5

Business by days in transit:

Next day	4%
Two days	26%
Three days	28%
Four or more days	42%

Freight Transportation Projections By Mode





- Trucking has the largest share of freight movement and is projected to grow even more
- Trucking companies like YRCW are partners with the railroads in intermodal movements
- Air freight is barely visible as it represents such a small but important percentage

(Data from the American Trucking Associations U.S. Freight Forecast through 2024)

Pew Research Center Data on the Environment



- Pew Research Center for the People & the Press, survey conducted Jan. 9-13, 2013 among 1,502 adults
 - U.S. ranked climate change as a low public policy priority
- Pew Research Center June 24, 2013 report shows climate change and financial instability as top global threats.
 - U.S. respondents ranked climate change lower than any other country or region (Canada ranked climate change as a high concern)
 - 39 countries and 37,000 respondents
- Apart from this research, climate change is drawing increasing interest from corporations
 - The intensities of certain weather events in North America are among the highest in the world, and the risks associated with them are changing faster than anywhere else – Munich Re
 - The Scary Truth About How Much Climate Change is Costing You (National Journal February 7, 2013)

Public's Policy Priorities for 2013

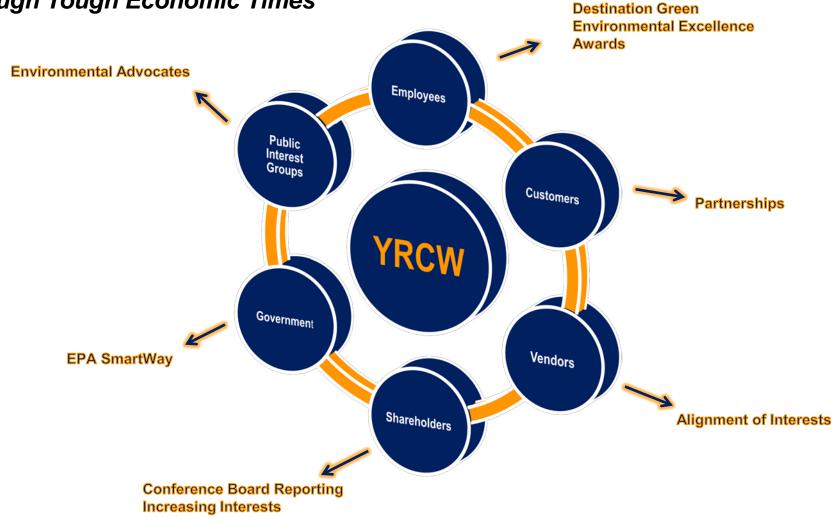
	4	1		
	years ago	year ago	Now	
% saying each is a "top	Jan	Jan	Jan	4- year
priority" for president and	2009	2012	2013	chg
Congress this year	%	%	%	
Strengthening economy	85	86	86	+1
Improving job situation	82	82	79	-3
Reducing budget deficit	53	69	72	+19
Defending against terrorism	76	69	71	-5
Making Social Security financially sound	63	68	70	+7
Improving education	61	65	70	+9
Making Medicare financially sound	60	61	65	+5
Reducing health costs	59	60	63	+4
Helping poor and needy	50	52	57	+7
Reducing crime	46	48	55	+9
Reforming tax system			52	
Protecting environment	41	43	52	+11
Dealing w/ energy problem	60	52	45	-15
Reducing influence of lobbyists	36	40	44	+8
Strengthening the military	44	39	41	-3
Dealing w/moral breakdown	45	44	40	-5
Dealing w/ illegal immigration	41	39	39	-2
Strengthening gun laws			37	
Dealing w/ global trade	31	38	31	0
Improving infrastructure		30	30	
Dealing w/ global warming	30	25	28	-2

PEW RESEARCH CENTER Jan. 9-13, 2013. Significant differences in **bold**.

YRCW: Stakeholders and Sustainability



Keeping the Sustainability Wheel Moving... Through Tough Economic Times



The S Quadrant – Driving Cultural Change



Safety As A Blueprint for Sustainability

...will be the blueprint for what we need to do here.

What we have learned here...

Sustainability

Safety

Security

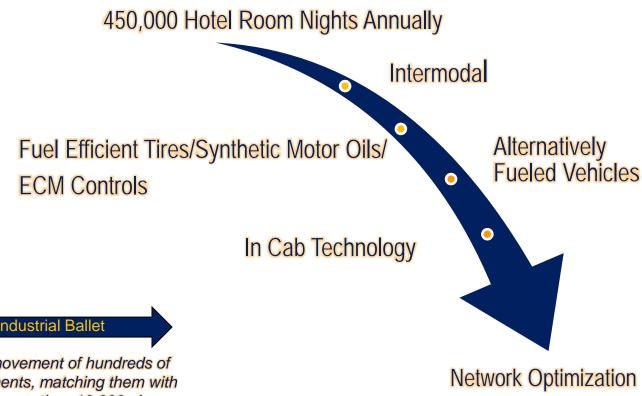
Service

- CEO commitment
- Clear purpose
- · Value proposition
- Strategic alignment
- Develop champions
- Communication
- Recognition
- Partnerships
- Celebrate success

THE S QUADRANT IS THE FOUNDATION WE USE TO DRIVE STRATEGY

Driving Down GHG – Best Practices





The Daily Freight Industrial Ballet

"Coordinating the movement of hundreds of thousands of shipments, matching them with 15,000 drivers and more than 10,000 pieces of equipment through 300 service centers is something akin to a highly orchestrated daily industrial ballet"

Thank You! Mike Kelley

Vice President External Affairs
Chief Sustainability Officer











